



ADVANTAGES OF RIEGER ASEPTIC VALVES / PTFE-bellows FDA and USP Class VI conform, comply with 3-A standards and (EG) No. 1935/2004 / dead space free design / high durability due to improved pressure stability / folds remain separated in open valve position allowing optimum cleanability / low adhesion on PTFE bellows / valves available with DIN, ISO and OD tube sizes for Tanks Ν7

DESIGN FEATURES

/ Valve body made from solid bar / No dead spaces

/ Resistant to aggressive fluids
/ Hermetically sealed against the
environment

/ Long service life of PTFE bellows
/ Drainable

/ Bellow leakage indicator

STANDARD ACTUATOR VERSIONS

/ Self-closing lever with automatic actuator / Lever in open position with automatic

/ Automatic actuator only

/ Manual activation with handwheel

/ Others on request

MAINTENANCE BENEFITS

/ Minimal downtimes

and (EG) No. 1935/2004

open for easy cleaning / Modular system makes changing

conform, comply with 3-A standards

/ Maximize life cycles / Wide variety of installation positions
/ Ease of cleaning - CIP/SIP available
/ Folds of the PTFE bellows remain / High quality product surface finishes

/ High quality product surface finishes available, including electropolishing / Electronic feedback

D / \

Product Overview

Page 4 Variants and Areas of Use

Aseptic Valves for the

Pharmaceutical and Biotechnology

Page 2 Rieger Aseptic Valves – Benefits at a Glance

. . . . _

Page 6 Aseptic Tank Outlet Valves

Page 8 Aseptic Check Valves

Page 12 Aseptic Sampling System

Page 13 Aseptic Sampling System Single Use

Page 15 Rieger worldwide



PROCESS VALVES

Rieger Aseptic Valves fulfill the high requirements of pharma and bioprocessing plants.

Valve bodies are either machined from solid bar.

Welded constructions with T-pieces are also available.



Rieger Aseptic Tank Outlet Valves are especially designed for applications in pharma and bioprocessing applications. The very compact design allows an easy integration in aseptic production lines or underneath tanks and fermenters. The PTFE bellows guarantee hermetic sealing against the environment.



/ pneumatic actuators are available in normally closed, normally open version or air/air / manual actuators with hand wheel

PTFE BELLOW

/ complies with FDA / USP Class VI





APPLICATIONS AND AREAS OF USE

ALSO AVAILABLE IN

SPECIAL ALLOYS

/ WFI and PW

/ Injection Solutions


/ Fermentations





















Rieger Aseptic Tank Outlet Valves are especially designed for applications in pharma and bioprocessing applications, but can also be used in other aseptic applications as well.

The well-proven PTFE-bellow technology along with the very compact design allow best clanability and full drainability of the valve. The valves convince through an easy integration in aseptic production lines or underneath tanks and fermenters.

The PTFE bellows guarantee hermetic sealing against the environment.

CONSTRUCTION OF THE VALVE

/ compact valve body / optional with attached flush/steam valve / with 25° angle on flange for better drainability or with 7° angle on flange for applications with mixers

EFFICIENCY

/ long life-time of PTFE bellow / low pressure drop / no dome and no sump in valve due to ball-shaped valve body / valve completely drainable

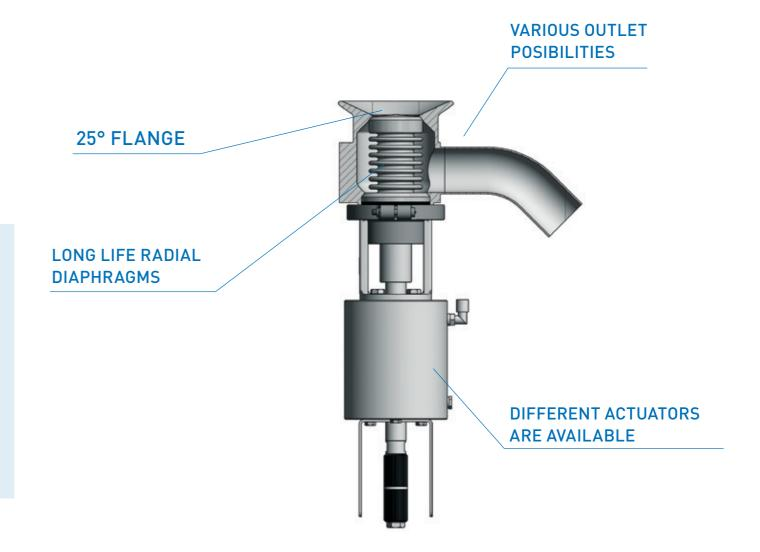
ABSOLUTE PRODUCT SAFETY

/ bodies made of solid bar provide higher product safety / technically vacuum safe / folds of PTFE-bellows stay open for best cleanability / flexible use for nearly every medium / one-piece sealing in contact with product / hermetic separation between process and environment

SERVICEABILITY

/ exchange of gaskets without special tools / actuators completely maintainable / rebuild of actuators from spring to close (NC) to spring to open (NO) and vice versa possible / low requirement of air supply / insert of valve can be completely disassembled to the bottom

BASIC CONFIGURATION



MATERIAL / in contact with product 1.4404/AISI 316L / optional 1.4435/AISI 316L / not in contact with product 1.4301/AISI 304

/ all Valves are available in special alloys, such as Hastelloy® C-22, 1.4539/904L, 1.4529, AL-6XN® and others.

PTFF TFM 1705 **GASKETS** / PTFE bellows 1.4571/1.4404 / metal bellows

TEMPERATURES / maximum continuous

> 130 °C* (EPDM) 121 °C* (PTFE) operation

/ steam sterilization 150 °C* (EPDM) 135 °C* short-time approx. 20 min (PTFE)

PRESSURE / closing pressure 6 bar standard, higher pressures available upon request


> / air pressure min. 6 bar / max. 10 bar


SURFACES /in contact with product Ra≤ 0,8 µm (32 µin) mechanically polished


> / not in contact with product Ra≤ 1,6 µm (63 µin) mechanically polished / higher quality surface finishes and e-polishing available upon request

CONNECTIONS / DIN 11850-R2 (DIN 11866-A) STANDARD-/ O.D.-Tube (DIN 11866-C) PIPE CLASSES / DIN EN ISO 1127 (DIN 11866-B)

ADAPTIONS







^{*} dependent upon operating conditions











Technical Data

INSTALLATION Vertical

Horizontal

Vertical

HOUSING MATERIAL*

/ 1.4435 / 316L acc. ASME-BPE

SURFACE FINISH (PRODUCT CONTACTED AREA)* / Ra < 0,8 µm precision turned and electropolished

/ Ra < 0,8 µm precision turned

FLOWstop (SHUT-OFF ELEMENT)

/ Stainless steel 1.4435 / 316L with vulcanised O-ring EPDM / FDA + USP Class VI

/ PTFE / FDA + USP Class VI

BODY SEAL*

/ NEUMO BioConnect® O-ring / NEUMO ConnectS® (free of any elastomer)

/ Clamp gasket / EPDM / FDA + USP Class VI

MAX. OPERATING PRESSURE

/ PN16 (at 20°C)

/ PN10 (at 20°C)

OPERATING TEMPERATURE

/ -10°C to +150°C

DELTA-FERRITE CONTENT*

(RAW MATERIAL)

/ <1%

OPENING PRESSURE

 $/0.02 \, \text{bar}$

CONNECTIONS

/ Orbital weld ends according to DIN11866 / Line A (DIN), line B (ISO), line C (ASME-BPE)

cGMP Check Valves for pharmaceutical and sterile applications

Protect your valuable pumps and instruments from damage by using self-acting cGMP Check Valves and simplify your GMP systems for enhanced manufacturing processes

NEUMO 3ioFlow Check Valves and their unique shut-off element FLOWstop provide optimal results when being used:

/ to prevent the reflow of condensate

/ in ultra-pure steam, ultra-pure water and WFI systems

/ to protect sensitive sterile pumps and instruments from surges in pressure

/ in sampling systems for supplying WFI and ultrapure water

/ in compressed air flushing and pressure flushing in sterile areas

Check Valves fulfil the following fundamental technical requirements:

/ pressure- and/or flow-dependent on/off function

/ self-acting, without external actuator

/ flow is only possible in one direction

/ flow is blocked in the opposite direction

/ quick reaction times

/ ability to prevent reflow

/ protects pumps and instruments

from water hammer

In accordance with cGMP (Current Good Manufacturing Practice) regulations, the following requirements come along when the valves are being used in the pharmaceutical industry and sterile area:

/ avoidance of contamination and cross contamination

/ no fouling

/ optimal cleanability

/ low differential pressure

The NEUMO FLOW stop is available in two different materials:

- stainless steel 1.4435 / 316L
- PTFF

Benefits of NEUMO 3ioFlow Check Valves with FLOWstop:

Design benefits (3ioFlow VC / HVC)

- / cGMP-compliant design and finish
- / excellent anti fouling characteristics
- / virtually no dead space
- / pharmaceutical grade surface finishes
- / uniform flow profile
- / optimal cleanability

Technical benefits

- / no springs or membranes
- / sophisticated state of the art design
- / ingeniously simple structure with only one
- moving part
- / the FLOWstop is guided axially due to the shape
- of the housing

Economic benefits

/ maintenance costs and downtime of


/ pharmaceutical facilities are reduced

/ no need for orifice plates and expensive

sensors to monitor flow rates

/ minimisation of process interruptions

^{*}alternative materials (e.g. 2.4602, 2.4605, 1.4539, AL-6XN®, etc.), alternative materials for the body seal (e.g. FKM, FKM/FEP-encapsulated, PTFE, CleanLip®, etc.], differing connections, different surface finishes and delta-ferrite values are available on request.









Scan QR Code and watch the video of the sampling

The BioCheck system "sampling into bottle" can be used in the same applications like the other types. This means, it is the ideal sampling system for liquid products in the pharmaceutical, biochemical, cosmetic, food and beverage industries. Samples can be taken from pipelines without contamination and examined in the laboratory with the help of this system.

ABSOLUTE PRODUCT SAFETY

/ hermetically sealed against environment / easy and thorough cleaning

EFFICIENCY

/ long life of the PTFE-bellows / low spare part costs

DESIGN

/ valve body made from solid bar / dead space free / completely drainable / ports suitable for orbital welding

SERVICEABLE MAINTENANCE

/ change of seals without special tools / less standing times

MATERIAL / in contact with product 1.4404/AISI 316L

1.4435/AISI 316L / not in contact with product 1.4301/AISI 304

/ all Valves are available in special alloys, such as Hastelloy® C-22, 1.4539/904L, 1.4529, AL-6XN® and others.

GASKETS / PTFE bellows / PTFE

TEMPERATURES

/ maximum continuous

121°C* operation

/ steam sterilization 135°C* short-time (approx. 20 min)

PRESSURE / closing pressure 6 bar Standard, 10 bar, higher pressures available upon request

/ air pressure min. 6 bar / max. 10 bar

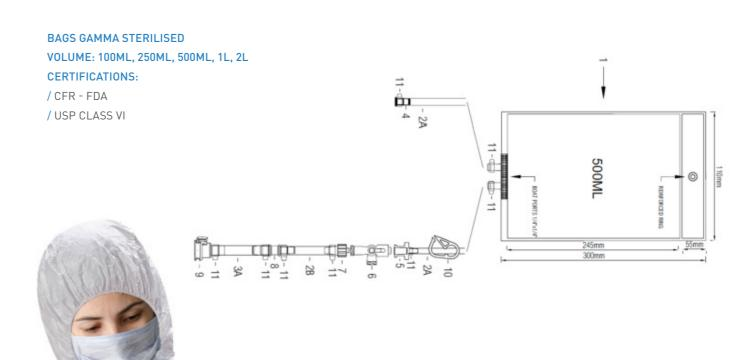
/ in contact with product $Ra \le 0.8~\mu m$ (32 $\mu in)$ mechanically polished **SURFACES**

/ not in contact with product Ra≤ 1,6 μm (63 μin) mechanically polished / higher quality surface finishes and e-polishing available upon request

SINGLE USE SAMPLING BAGS

With the help of the Rieger Single Use Sampling Bags in combination with our BioCheck sampling valves, sterile and representative samples can be easily taken from your process.

The Rieger Single Use Sampling Bags serve as an alternative to our autoclavable bottle sampling systems and can be attached to the valve by a quick coupling. By using a two-way valve, the tube for liquid sampling can be sterilised by steam after it has attached to the valve and preventing possible contamination of the sample.





12

^{*} abhängig von Betriebsparametern



YOU DON'T HAVE TO CHANGE YOUR PROCESS. WE ADAPT OUR VALVES TO YOUR PROCESS!

With our longstanding experiences and our specialized production we can offer the suitable valve for almost every application.

Make an appointment today for a free consultation for your specific application.



Markus Neubauer Senior Sales Engineer

Mobile: +49 170 4537092

markus.neubauer@rr-rieger.de





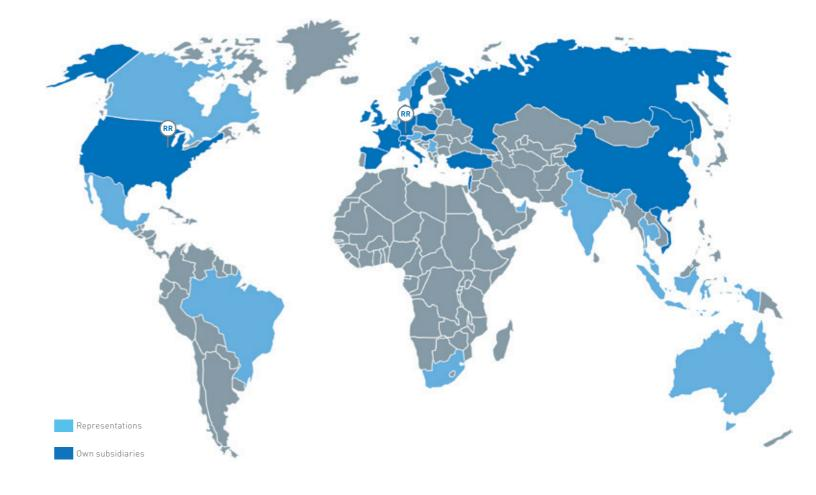
The **Neumo Ehrenberg Group** is a family run holding, which is operating worldwide with more than 2.100 employees.

Since 1958 **Gebr. Rieger** has been a member of the Neumo Ehrenberg Group. In our department process technology Rieger is successfully working in the fields of valves, customized solutions, such as valve blocks and tubular structures as well as system engineering, which includes valve clusters, units, CIP-systems and all kinds of plug and play solutions.

By its global approach Rieger gained international attention in the markets of food, beverage and pharmaceutical industries.

Besides the **Sampling Valves** the valve range also includes Mix Proof Valves, Filling Valves and Pigging Systems.





FURTHER BROCHURES











Further Rieger valve types upon request and in our catalogue.Contact your dedicated sales manager in our sales team in your area.



Gebr. Rieger GmbH + Co. KG

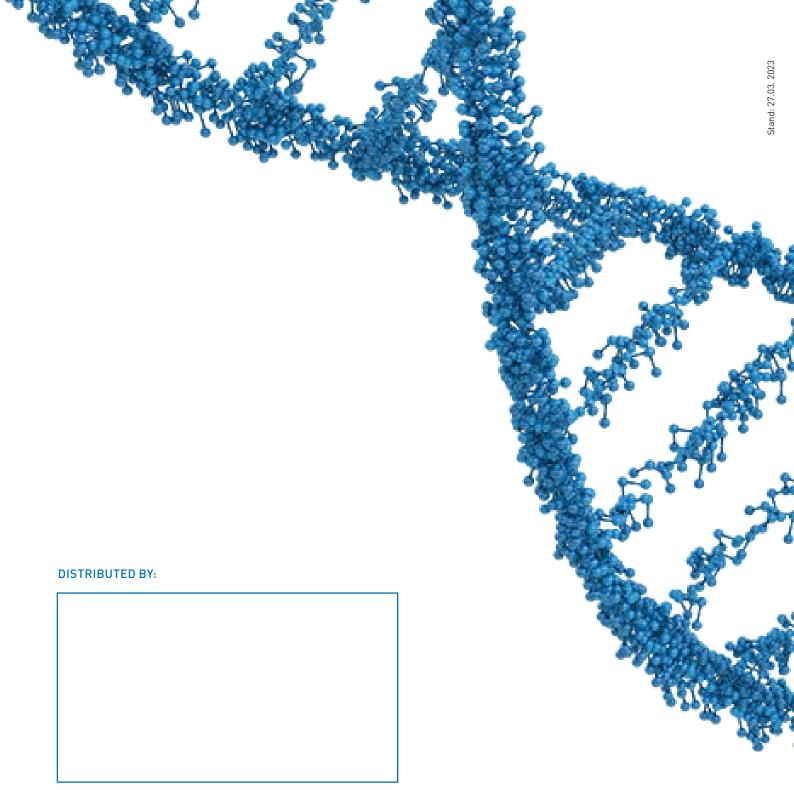
Kochertalstraße 32 DE-73431 Aalen Phone: +49 7361 5702-0 Fax: +49 7361 5702-51 info@rr-rieger.de www.rr-rieger.de



Rieger Flow Products, LLC.

6121 Green Bay Rd, Suite 220 Kenosha, WI 53142, USA Phone: +1 262-657-5566 Fax: +1 262-657-5058 info@rr-rieger.com www.rr-rieger.com

15





YOU DIDN'T FIND THE RIGHT VALVE?

Further Rieger valve types upon request and in our catalogue. Contact your dedicated sales manager in our sales team in your area.

