

ASEPTIC VALVE PROGRAM

TECHNICS IN STAINLESS STEEL FOR FOOD, CHEMICAL AND PHARMACEUTICAL INDUSTRIES





RIEGER

Aseptic valves Our ideas — your advantages

/ valve body from **solid bar** – different mounting positions possible providing proper draining

/ cleanable and drainable

/ interior surface Ra \leq 0,8 μ m (32) (standard)

/ product **hermetically sealed** against environment

/ no sump or dome in product space

/ dead space free design

/ valves available meeting **3-A standards**

/ easy and quick assembly without special tools

/ low maintenance time

/ valves available with DIN, ISO and OD tube sizes

/ standard connection: weld end
- optional connections upon request

/ PTFE bellows FDA conformance, meets 3-A standards and EG 1935/2004

/ high durability due to improved pressure stability

/ folds remain separated in open valve position allowing optimum cleanability

/ low adhesion on PTFE bellows

/ resistant to aggressive media

/ alternatively: metallic bellows with standard-0-rings (FDA conformance) or PTFE-metal combinations / bellows failure indicator

/ Thanks to the **building block system**, actuators and spindles may be changed in case of process or customer modification.

/ The **pneumatic actuator** can be ordered alternatively with function "air to open/spring to close NC", "spring to open/air to close NO" or "air/air".

/ A **3-position actuator** permits a third position in simple static dosing processes.

/ Feedback elements and control tops are mountable.



N13

Hygienic and aseptic valves the building block system





Control Top 24V /110V or BUS-System

Pneumatic Actuator









Manual Actuators





Spindles Hygienic Design











Spindles Aseptic Metalic Design























Aseptic double seat valves N7

for a safe separation of liquids

Valve

/ leakage chamber sterilizable

/ valve body from solid bar

/ no dead space, valve is drainable

Complete product protection

/ safe media separation due to leakage chamber

Seals

/ PTFE bellow



PTFE bellow with metallic head for use in granular media, e.g. strawberries, raspberries, etc.



RIEGER

Building block system

/ possibility to change at any time between PTFE and other seals

Ease of service

/ change of seals without special tools

/ low maintenance time

/ optimum cleanability

Economic efficiency

/ long life of PTFE bellows / minimal maintenance costs

/ also available as 3-A version



Operating mode

upper valve plate

L3 – pneumatic connector to control

CIP-cleaning and SIP-sterilization of upper valve body including valve seat and leakage chamber; upper valve plate lifted each cycle.

L2 – pneumatic connector to control lower valve plate



CIP-cleaning and SIP-sterilization of lower valve body including valve seat and leakage chamber; lower valve plate lifted each cycle.

CIP-cleaning and SIP-sterilization of the leakage chamber




valve closed

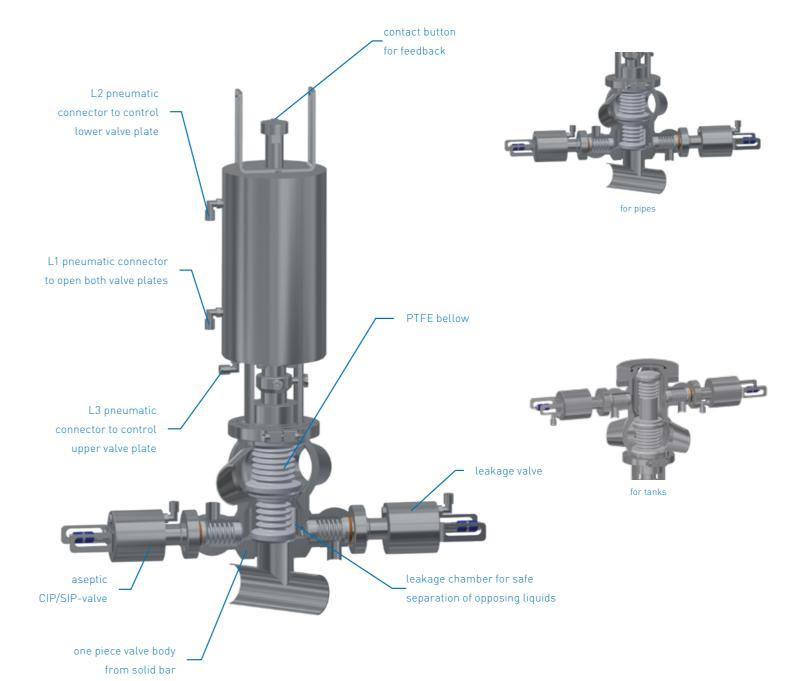
both valve plates

L1 – pneumatic connector to open



valve open







Two independent PTFE bellows hermetically seal against the environment. The double valve seat separates the two process lines to prevent unwanted mixing of two liquids. The construction reduces CIP valves and permits a very compact shaped valve.

Both the upper and the lower valve chambers may be cleaned independently.

The spherical shape of the valve body with no dead space provides optimal cleaning.

The aseptic process valve N13 combines the advantages of the double seat valve N1 with those of the aseptic process valve N7.

The patent has been granted.

Features


/ PTFE bellow with metallic head


/ leakage free and liftable

/ CIP able and sterilizable

/ vacuum safe

/ identical spare parts from DN 50 to DN 80 (2" - 3")





Cleaning process







Two modes of operation – pneumatic actuation and manual control – are combined in one valve. This variant permits a new sampling flexibility – as the process requirements may be. The building block system offers unproblematic change between pneumatic and manual actuation.



3ioCheck

In aseptic process engineering, process control has become an indispensible element.

By means of the BioCheck sampling valve, samples can be taken out of closed systems including vessels and piping in a simple and safe way.

BioCheck valves were developed paying special attention to compact and true aseptic design. The result is minimal problems when mounting valves in CIP/SIP applications. The product sample is protected from the environment.

Features

- / valve body from solid bar
- / no dead space
- / drainable
- / very small mounting dimensions
- / connections suitable for orbital welding
- / long life of PTFE bellows
- / minimal maintenance costs
- / hermetically sealed against
- the environment
- / optimum cleanability
- / change of seals without special tools
- / low maintenance time
- / industries of application: pharmaceuticals, bio-pharmaceuticals, bio-chemical, cosmetic, food, dairy and beverage
- / certified according to TA-Luft / VDI 2440 / VDI 3479
- / also available as 3-A version









pneumatic actuator



All valve bodies are available with single or double outlet.



Ingold nozzle



with welded T-piece

Construction types of the BioCheck sampling valve

BioConnect









The Mini BioCheck sampling valves meet the requirements for minimal product contact surfaces.


The mini valves allow minimal sampling quantities fulfilling the same valve features in material and design compared to the larger valves such as DN 10 (1/2").

Features

- / pipe, vessel, clamp connection (Ø 25 mm or 34 mm)
- / 1 port for sampling
- / 2 ports for CIP and/or SIP
- plus sampling
- / DIN 6 (8 x 1 mm pipe)
- / DIN 8 (10 x 1 mm pipe)
- / hand wheel
- / pneumatic (spring to close)
- / pneumatic and lever
- / also available as 3-A version







3ioCheck Combi

Features

- / extremely space saving
- / with lever or proximity switch bracket on sampling valve
- / steam valve and product sampling valve are directly mounted to valve body
- / a separate steam valve is not required
- / no product back flow into steam piping during sampling
- / also available as 3-A version







lockable with key

3ioCheck Compact

Features

- / all actuators possible
- / hygienic process connections
- / bigger hand wheel
- / also available as 3-A version





Features

/ utilizes standard laboratory bottles

/ connection thread GL45 ISO

/ for samples from 100 to 2000 ml

/ no air contamination

/ autoclavable

/ absolute aseptic system





With the BioCheck sampling system, samples can be taken from sealed systems like tanks and pipelines simply and safely.

In the design of this sterile valve, special attention was paid to an aseptic yet at the same time highly compact design. That incorporation in both sterile and CIP/SIP circuits is straightforward and, above all, without contamination.


Drain process

- **1.** The product flows through the pipeline. The BioCheck valve **3** and CIP/SIP valve **1** are closed.
- 2. After the bottle including bottle head (see picture 1) has been sterilized in the autoclave, connect the bottle to the sampling port. Both valves on the bottle (valve 5 and valve 6) are closed.
- **3.** Open the CIP/SIP valve **1** and bottle valve **5** for sterilization. The steam sterilizes the entire system but not the bottle. This was sterilized before in the autoclave (see 2.).
- **4.** Close the CIP/SIP valve **1** and the bottle valve **5**.
- **5.** Open the BioCheck valve **3** and the valve for sampling in the bottle **6**. The product flows into the bottle.
- **6.** When sampling is completed, close the BioCheck valve 3.
- 7. After the piping has been drained 4 close the valve for bottle sampling 6 on the bottle. The entire system is now sealed.
- 8. Remove the sampling bottle.




PTFE bellows

PTFE bellows with stainless steel cap








pneumatically actuated D31

All valves are also available with only one outlet.

Aseptic pipe sampling valves allow contamination-free sampling of liquids in pipes without contact to ambient air.

The extraction and pipe bodies are available in several nominal diameters. An optionally available rinsing nozzle serves to clean and sterilize the valve body.

Equipped with either hand wheel, pneumatic actuator or 3-position actuator, thanks to the building block modular system, the valves' actuation can easily be adapted to changed process requirements.



pneumatic with 3-position actuator D71



Inclined seat filling valve

The durability of PTFE bellows – optionally available also with a stainless steel cap with O-ring or a PEEK cap for liquids with particles – guarantees low downtimes. Folds remain separated in open valve position allowing optimum cleanablity.

Several valves, which are combined to valve blocks inside filling machines, flawlessly and aseptically fill in products like yogurt.



full flow with minimal intrusion

Features

- / valve body from solid bar
- / product hermetically sealed against the environment
- / full product and CIP drainage
- / change of seals without special tools
- / modular system: simple change between hygienic and aseptic version
- / with manual or pneumatic actuator

with hand wheel

- / minimal pressure loss
- / also available as 3-A version





BioCheck inclined seat valves

Similar to the BioCheck Sampling valve, the BioCheck inclined seat valve offers reliable product safety in size DN 10 DIN (1/2").



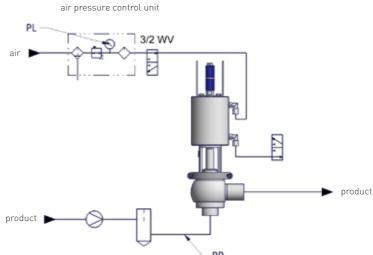
with pneumatic actuator

The RIEGER pressure retaining valve DH2 fulfills the task to maintain a defined pressure on the valve's inlet side. This may be i.e. the pressure (PP) in a pipe after a filter or heat exchanger.

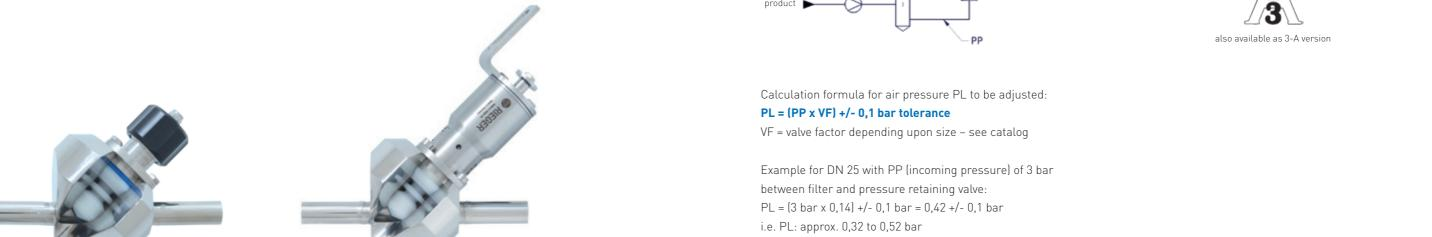
If the pressure drops after the filter or heat exchanger, the valve automatically adjusts to the requested set pressure.

This is achieved by means of an air pressure control unit, whose pressure gauge is adjusted to the desired pressure of the pressure retaining valve.

The product space is protected by the PTFE-bellows against contamination from ambience, i.e. the "lift effect" is avoided.











In the pharmaceutical industry and also in the food industry, endurance and durability of PTFE control bellows give problem free production while providing product safety.

Longer production cycles mean less maintenance costs and thus higher productivity.

Thanks to the building block system, a change in the actuation system is possible at any time, i.e. from manual to pneumatic actuation or vice versa.

Also available as 3-A version.



up to DN 20 manually actuated via hand wheel from DN 25 manually actuated with crank handle

The Rieger overflow angle valve E8 is a combination of right angle and overflow valves. The desired pressure is adjustable, with a valve stroke as high as possible.

Unlike an overflow valve, this valve can be opened up to 100% – like an angle valve.

The Overflow valve type E8 is suitable for all liquid media. It is not a safety valve. For this purpose, we recommend our TÜV approved safety valve type SH.

Valve structure

/ valve body from solid bar

/ no dead spaces

/ drainable when mounted in various positions

Complete product protection

/ no sump or dome in product space

/ high grade inner surfaces

/ optimum cleanability

Safety

/ clamp union between body and actuator

/ suitable for all liquid media

Economic efficiency

/ building block system: easily change from hygienic to aseptic version

/ standard seals

/ spare parts from the angle valve product range





	I		
Material	in contact with product	1.4404/AISI 316L	
	optional	1.4435/AISI 316L (others upon request)	
	not in contact with product	1.4301/AISI 304	
Product contact seals		EPDM (FDA)	PTFE (FDA)
Temperatures	for continuous operation	130 °C * 266 °F	121 °C 250 °F
	for sterilization	150 °C * 302 °F	135 °C (for a short time) 275 °F (for a short time)
Pressure	operating pressure	max. 6 bar (standard) higher upon request max. 87 psi (standard)	
	controlled pressure	min. 6 bar – max. 10 bar min. 87 psi – max. 145 psi	
Surfaces	in contact with product	Ra ≤ 0,8 µm (32)	
	not in contact with product	rotated, Ra ≤ 1,6 µm (63)	
	optional	higher quality surfaces on demand e.g. electro polished	
Connections	standard	weld end	
	optional	all common threads and flange connections	

^{*} depending on operating parameters

Pharmaceutic	B. Braun Melsungen	Kwizda Pharma	
Biotechnology	Bayer Schering Pharma	Merck	
Cosmetics	Dr. Hobein (Eubos)	Novartis	
Chemical	Ecolab	Queisser Pharma	
	Fresenius Medical Care	Rentschler	
	HAKA Kunz	Sandoz	
	Inova pharma systems	Sanofi-Aventis	
	kocher-plastik	Sartorius	
Dairies	Bayernland	Hochwald	
	Bergland Naturkäse	Kärtnermilch	
	Breisgaumilch	Meggle	
	FrieslandCampina	MZG Molkerei Zeulenroda	
	Danone	Starmilch	
	DMK	Tirol Milch	
	Ehrmann	Zott	
_	Alter Oblital and Minaral Ibasiana an	Min and house and AC	
Beverages	Altmühltaler Mineralbrunnen	Mineralbrunnen AG Ricker Fruchtsäfte	
	Brandenburger Urstromquelle	1 1111111111111111111111111111111111111	
	Brasseries Kronenbourg	Sinziger Mineralbrunnen	
	EICO-Quelle	Thüringer Waldquell	
	Glashäger Brunnen	WEG Weser-EMS	
	Markengetränke Schwollen	Ybbstaler Fruchtsaft	
Plant engineering	ALPMA Alpenland Maschinenbau	LTH Dresden	
r tunt ongmoormig	Bawaco GmbH	MHG Anlagenbau	
	Belimed	Miteco AG	
	BIS Industrietechnik Salzburg	Oystar-Gruppe	
	Elopak	Pharmaplan	
	Höfliger	Ruland	
	HOSOKAWA ALPINE	Seppelec	
	Idoneus	SIG Combibloc Systems	
	KHS	Täschner Engineering	
	Kinetics	Tetra Pak	
	Krones	VA Food Processing	
	. worked	ood i roccoonig	

Further references upon request. Please use our contact form on our website www.rr-rieger.com



New production techniques and a high safety of process equipment are the challenges of the future. RIEGER valves make a contribution to achieve a maximum of productivity, safety and quality in dairies, food and beverage industry.

Meatless happy -more and more people are tending to an plant-based nutrition and the associated more sustainable lifestyle. With rising trend in the population for vegetarian and vegan substitute products, we are also equipping this area of the food industry with aseptic valves. Whether plant-based milk alternatives, smoothies or spreads – we can also do veggie and vegan!

Strictly made of solid bar, the valve bodies even comply with very high requirements in terms of puncture resistance, absence of distortions and stability. Precisely tailored, either as single valve or combined to valve blocks, they accurately fit in installations while being exchangeable among each other.

The building block system allows unproblematic change between manual and pneumatic actuation as well as between hygienic and aseptic realisation. Equally, a modification of the sealing system is simple - from "spring close / air open" to "spring open / air close" and vice versa.

Thus, RIEGER valves are easily adaptable to changing process requirements. We adapt our valves to your process. So you don't have to adapt your process.

Aseptic production equipment in the area of the pharmaceutical and biotechnological industry set new benchmarks for aseptic components such as valves. These are only met with a consequent selection of materials and an uncompromisingly aseptic realisation.

Integrated into pharmaceutical installations for absolutely clean applications, RIEGER valves successfully demonstrate their excellent aseptic properties since years by hermetically separating products from the environment.

RIEGER valves can be found all over the world. Whether Europe, Asia, Africa, Oceania or America – they call every continent and every climate zone their home.

As a renowned German company and part of the worldwide operating NEUMO Ehrenberg Group, RIEGER disposes of the necessary economic capacity and international experience to supply all markets.


Whether bottom seat valves for fermenters, inclined seat valves with bottling functions or sampling valves, the emphasis of construction is always laid on the proper aseptic operation of the valve.























The company Rieger is a company with long tradition. It was founded 1879 as machine factory in the center of Aalen.

Being subdivided into the two departments machine factory and aluminium foundry, today, RIEGER is member of the worldwide operating NEUMO Ehrenberg Group.

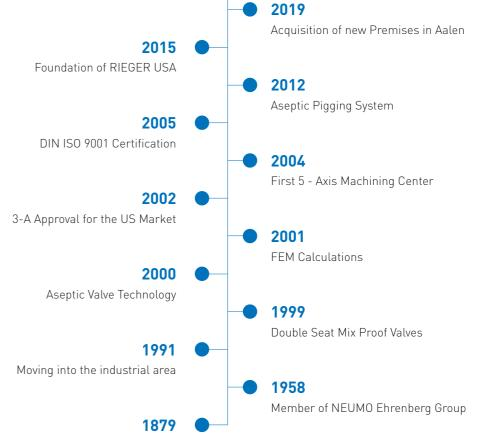
RIEGER machine factory successfully competes in the areas of armatures, valves and welded constructions. All products are basically made of stainless steel, offering the full range of stainless steel types from AISI 304 via 316 L up to hastelloy® steel and special materials.










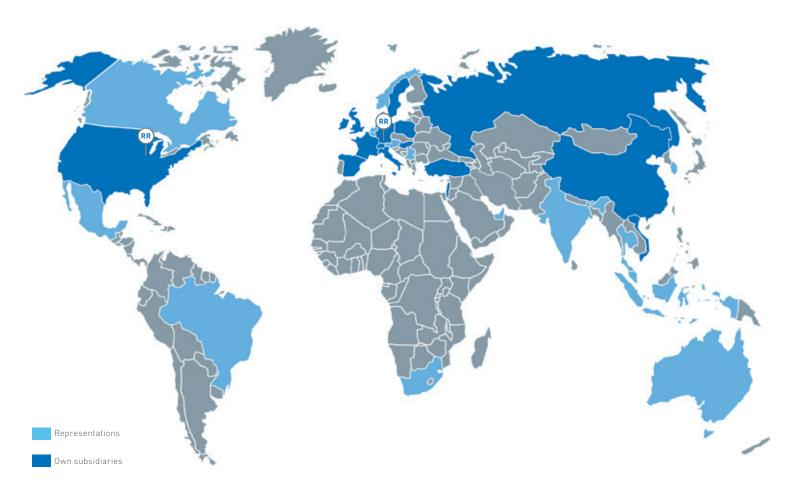




Foundation








The **NEUMO Ehrenberg Group** is a family run holding, which is operating worldwide with more than 2.100 employees.

Since 1958 **Gebr. Rieger** has been a member of the NEUMO Ehrenberg Group. In our department valve technology Gebr. Rieger is successfully working in the fields of valves, customized solutions, such as valve blocks and tubular structures as well as system engineering, which includes valve clusters, units, CIP-systems and all kinds of plug and play solutions.

By its global approach Rieger gained international attention in the markets of food, beverage and pharmaceutical industries.

Besides the **Sampling Valves** the valve range also includes Mix Proof Valves, Filling Valves and Pigging Systems.



Gebr. Rieger GmbH + Co. KG

Kochertalstraße 32 DE-73431 Aalen Phone: +49 7361 5702-0

Email: info@rr-rieger.de www.rr-rieger.com